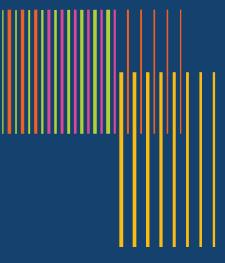


## Occupational Therapy **Community Packages**

Services tailored to meet our clients specific needs


















### Tailored therapy

At Plena Healthcare, our Occupational Therapists are dedicated to helping people live a more independent and fulfilling life. We empower clients to engage in their daily activities that matter most, and make it easier to manage tasks at home and maintain your wellbeing.

We offer Occupational Therapy packages that are designed to meet specific needs, with options ranging from 2 to 9 hours. Whether you're looking for a comprehensive assessment or targeted support, we're here to help.

Our process ensures that new equipment fits perfectly into our clients homes, their needs, and lifestyle. We work closely with them to ensure everything is installed and functioning properly.





Before booking occupational therapy services, it's important to consider these points below to ensure the support the individual receives aligns with their specific needs and goals. This approach ensures the services are tailored to them, helping to maximise their independence and improve their overall quality of life.



### Individualised approach

Each clients situation is unique, and our occupational therapy services will be tailored to meet specific needs. This means that while some clients may require additional hours beyond the package, others may not need all the pre-approved hours.



### Case-by-case basis

Our occupational therapy services are provided on an individual basis, ensuring support is personalised to align with the clients goals and unique circumstances.



### Flexibility and communication

We are committed to keeping communication open throughout the occupational therapy process. Our clients are informed of any changes to hours or services, ensuring the support they receive is both effective and tailored to their needs.



# Our Occupational Therapy packages

### We don't just suggest solutions —we help every step of the way in getting them implemented.

Our occupational therapy packages are designed to meet client specific needs, with options ranging from 2 to 9 hours. Whether the individual is looking for a comprehensive assessment or targeted support, we're here to help.

The process ensures that the clients new equipment fits perfectly into their home, their needs, and their lifestyle. We work closely with clients to ensure everything is installed and functioning properly.

	Home Environment Safety Check 🎘	2 hours
2	Base Equipment Package 📸	5 hours
3	Base Home Modification Package 📸	5 hours
4	Complex Equipment Package 🎇	6 hours
5	All In One Equipment δ Home Modification Package 🎘	7 hours
6	Powered Mobility Device Prescription Package 🖔	8 hours
7	Ramp Home Modification Package 🎇	8 hours
8	Transfer Equipment Package 🎇	9 hours



### **Home Environment Safety Check**



The clients time is thoughtfully divided into tailored sessions, ensuring a balanced approach that combines planning, hands-on adjustments, and follow-up support to maximise the effectiveness and comfort of the solutions.

### **Session Structure**

Initial assessment and report



2 hour





### Valuable insights into safety

Our clients will gain valuable insights into the safety concerns in their home environment, including understanding potential risks and learning effective strategies to reduce them.



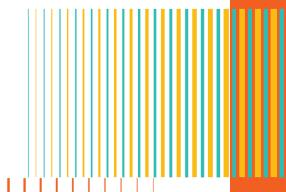
### **Enhanced safety awareness**

The assessment will equip clients with the information needed to make well-informed decisions about any changes or adjustments required to enhance safety.



### Recommended check up times

Based on the findings, our occupational therapist will recommend suitable follow-up times to help you implement the suggestions from the initial assessment. This ensures clients will receive the right support and guidance to make the necessary changes smoothly and effectively.








2 Hours Total

### **Base Equipment Package**



The clients time is thoughtfully divided into tailored sessions, ensuring a balanced approach that combines planning, hands-on adjustments, and follow-up support to maximise the effectiveness and comfort of the solutions.

### **Session Structure**

Initial assessment and report ————————————————————————————————————	<b>①</b> 2 hour
Research, sourcing and supplier coordination	<b>]</b> 1 hour
Equipment trial —	<b>]</b> 1 hour
Equipment justification report	<b>1</b> hour







### **Equipment organised for our clients**

Clients will receive equipment customised to their unique needs and living environment, helping to enhance their independence and overall quality of life.



### Be a part of the choices

Through trials and feedback, the client will play an active role in the selection process, ensuring the equipment is both comfortable and effective for their needs.



### Detailed documentation $\delta$ guidance

Receive detailed documentation and hands-on guidance throughout the process, simplifying funding applications and ensuring that every solution is both reasonable and necessary.



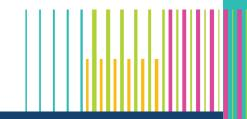
### Stay safe in the home

The right equipment will empower clients to carry out daily activities with greater independence and safety.



### Solutions that grow with clients

We go beyond installation, offering recommendations for adjustments and training to ensure that he equipment and modifications remain practical and effective for years to come.



# Base Home Modification Package



The clients time is thoughtfully divided into tailored sessions, ensuring a balanced approach that combines planning, hands-on adjustments, and follow-up support to maximise the effectiveness and comfort of the solutions.

### **Session Structure**

Initial assessment and report	( ) 2 hour
Research, sourcing and supplier coordination	(
Home modifications referral (specifications & diagrams)————	<b>]</b> 1 hour
Follow up post installation of modifications	(



**5 Hours Total** 





### **Equipment organised for our clients**

Clients will receive equipment customised to their unique needs and living environment, helping to enhance their independence and overall quality of life.



### Be a part of the choices

Through trials and feedback, the client will play an active role in the selection process, ensuring the equipment is both comfortable and effective for their needs.



### Detailed documentation $\delta$ guidance

Client will receive detailed documentation and hands-on guidance throughout the process, simplifying funding applications and ensuring that every solution is both reasonable and necessary.



### Stay safe in the home

The right equipment will empower clients to carry out daily activities with greater independence and safety.




### Solutions that grow with clients

We go beyond installation, offering recommendations for adjustments and training to ensure that the equipment and modifications remain practical and effective for years to come.



### Complex Equipment Package



The clients time is thoughtfully divided into tailored sessions, ensuring a balanced approach that combines planning, hands-on adjustments, and follow-up support to maximise the effectiveness and comfort of the solutions.

### **Session Structure**

Initial assessment and report ————————————————————————————————————	()	2 hour
Research, sourcing and supplier coordination ——————	(1)	1 hour
Equipment trial ————————————————————————————————————	(	1 hour
Equipment justification report ————————————————————————————————————	(	1 hour
Follow up time/post equipment delivery	(1)	1 hour







### Personalised equipment solutions

Our clients will receive advanced equipment specifically designed to meet their unique needs by enhancing comfort and independence.



### Be a part of the choices

Clients will be actively involved in the planning and implementation of their new equipment to ensures it suits their home and needs perfectly, giving them confidence in their choices.



### Comprehensive support

We work closely with professionals and provide detailed documentation to ensure our ramps are compliant, installed to the highest standards, and perfectly suited to the clients needs.



### **Enhanced independence**

The right combination of equipment will help individuals carry out daily activities more independently and safely within their own home environment.



### Solutions that grow

We go beyond just providing equipment, a part of our process includes support and recommendations for further adjustments or training, ensuring long term satisfaction and usability of the equipment for years to come.

# All in one equipment δ home modification



The clients time is thoughtfully divided into tailored sessions, ensuring a balanced approach that combines planning, hands-on adjustments, and follow-up support to maximise the effectiveness and comfort of the solutions.

### **Session Structure**

Initial assessment and report	( ) 2 hour
Research, sourcing and supplier coordination	(
Equipment trial	(
Equipment justification report	(
Home modifications referral (specifications δ diagrams) ———	
Follow up time/post installation and equipment delivery	🕓 1 hour







## 05



### **Equipment organised for our clients**

Clients will receive both equipment and home modifications specifically designed to meet their individual needs to enhance independence. Clients will come away with up to 4 pieces of noncomplex equipment and up to four minor home modifications.



### Be a part of the choices

Be an active part of the journey. Clients will be involved in planning and implementation ensuring that every piece of equipment and modification suits their home and needs perfectly, giving them confidence in choices.



### Detailed documentation δ guidance

Client will receive detailed documentation and hands-on guidance throughout the process, simplifying funding applications and ensuring that every solution is both reasonable and necessary.



### Stay safe in the home

The right equipment will transform clients home into a safer, more accessible space. Our expertly matched equipment and modifications helps clients to perform daily tasks with greater ease, confidence, and independence.



### Solutions that grow with clients

We go beyond installation, offering recommendations for adjustments and training to ensure that clients equipment and modifications remain practical and effective for years to come.

# Powered Mobility Device (PMD) Prescription Package



The clients time is thoughtfully divided into tailored sessions, ensuring a balanced approach that combines planning, hands-on adjustments, and follow-up support to maximise the effectiveness and comfort of the solutions.

### **Session Structure**

Initial assessment and report	(	2 hour
Research, sourcing and supplier coordination —————	(	1 hour
Cognitive screening and off-road assessment (MOCA/PoMoDATT)		1 hour
Powered mobility device trial		2 hour
Powered mobility device justification report ————————————————————————————————————		1 hour
Follow up time/post installation and equipment delivery ————		1 hour



# 06



### Powered mobility device organised

Clients will receive a powered mobility device specifically designed to meet their individual needs to enhance their confidence and independence.



### Be a part of the choices

Clients will be actively involved in the planning and implementation of their new powered mobility device to ensure it suits their home and needs perfectly, giving them confidence in their choices.



### Detailed documentation δ guidance

Client will receive detailed documentation and handson guidance throughout the process, simplifying funding applications and ensuring that our powered mobility device is both reasonable and necessary.



### Stay safe in the home

The right combination of equipment will empower our clients to carry out their daily activities more independently and safely within their own home environment.



### Solutions that grow

We go beyond providing just powered mobility devices. We offer ongoing support and recommendations for adjustments and training to ensure that our clients equipment remain practical and effective for years to come.



# Ramp Home Modification Package



The clients time is thoughtfully divided into tailored sessions, ensuring a balanced approach that combines planning, hands-on adjustments, and follow-up support to maximise the effectiveness and comfort of the solutions.

### **Session Structure**

Initial assessment and report —		2 hour
Research, sourcing and supplier coordination ————————————————————————————————————		1 hour
	_	1 hour
Home modification referral (specification δ diagrams) ————————————————————————————————————	_	3 hour
Follow up time/post installation of home modifications —————		1 hour



07



### **Enhanced accessibility**

Clients will benefit from a ramp specifically designed to improve access to their home, whilst both enhancing their independence and safety.



### **Personalised solution**

The ramp will be tailored to the individuals needs, ensuring it is both suitable and effective for them and their home.




### Comprehensive support

We work closely with professionals and provide detailed documentation to ensure our ramps are compliant, installed to the highest standards, and perfectly suited to the clients needs.



### Solutions that grow with you

We go beyond just providing enhanced accessibility, we offer follow up support and suggestions for any necessary adjustments, ensuring our clients ramp remains effective and meets their needs for years to come.



### Transfer Equipment Package



The clients time is thoughtfully divided into tailored sessions, ensuring a balanced approach that combines planning, hands-on adjustments, and follow-up support to maximise the effectiveness and comfort of the solutions.

### **Session Structure**

Initial assessment and report	<b>-</b>	2 hour
Research, sourcing and supplier coordination	<b>- (</b>	1 hour
Equipment trial	<b>- (</b>	2 hour
Equipment justification report ————————————————————————————————————	<b>- (</b>	1 hour
Follow up/training to staff & family on manual handling process	<b>- (</b>	2 hour
Report manual handling guide specific to consumer δ equipment —	<b>-</b> (	1 hour





08



### **Equipment organised for our clients**

Our clients will receive equipment customised to their unique needs and living environment, helping them to enhance their independence and overall quality of life.



### Personalised manual handling plan

Our clients will receive a manual handling plan tailored specifically to their needs, the equipment, your environment, and the staff involved, ensuring safe and effective handling practices.



### Be a part of the choices

Clients will be actively involved in the planning and implementation of their new equipment to ensures it suits their home and needs perfectly, giving them confidence in their choices.



### Detailed documentation δ guidance

We provide detailed documentation and support throughout the process to streamline funding applications and ensure the equipment is both appropriate and essential for the needs.



### **Enhanced independence**

The right combination of equipment will help clients carry out daily activities more independently and safely within their own home environment.



### Solutions that grow

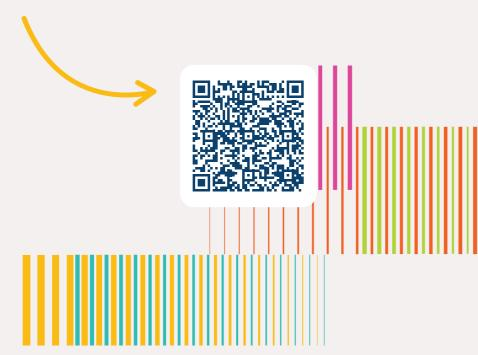
We go beyond installation, offering recommendations for adjustments and training to ensure that clients equipment and modifications remain practical and effective for years to come.

### How to book

In order to make a booking for you or a loved one to receive one of our packages, please fill out our In-Home Allied Health Referral Form and email it to: community@plenahealthcare.com.au

A member of our team will contact you

















136 O33



community@plenahealthcare.com.au

